

Teaching & Learning Activities – Stage 3

2021 Term 3, Week 4

Please complete the activities in your homework book and check Google Classroom each day for messages from your teacher.

	Monday	Tuesday	Wednesday	Thursday	Friday
Morning	English Reading: Reading Bingo challenge. Use the Bingo sheet attached below to read as many different types of texts as you can this week. Record the texts you read in your book. Remember, there are lots of texts available on YouTube if you don't have a specific type of text at home. Writing: This week you will be completing fun action activities based on persuasive texts. Advertisements use a range of different persuasive devices to convince the audience. Watch the following YouTube clip: https://www.youtube.com/w	English Reading: Read the text 'Anh Do' attached below. Choose the level appropriate to your reading ability, you will notice there is either one or two stars down the bottom of each text, two stars is more challenging. After you have read the text, answer the comprehension questions. Answers will be posted to Google Classroom at the end of the day. Writing: The topic is 'Learning at school is better than learning from home'. Brainstorm 10	English Reading: Reading Bingo challenge. Use the Bingo sheet attached below to read as many different types of texts as you can this week. Record the texts you read in your book. Remember, there are lots of texts available on YouTube if you don't have a specific type of text at home. Writing: In persuasive writing, introductions are the hook to make your reader want to read more. You only have a few sentences to reach out to them and make an impression. Using persuasive techniques can	English Reading: Read the text 'Geoffrey Gurrumul Yunupingu' attached below. Choose the level appropriate to your reading ability, you will notice there is either two or three stars down the bottom of each text, three stars is more challenging. After you have read the text, answer the comprehension questions. Answers will be posted to Google Classroom at the end of the day. Writing: Write 3 different sizzling starts for each topic listed below. Remember what you did yesterday and try to include different	English Reading: Reading Bingo challenge. Use the Bingo sheet attached below to read as many different types of texts as you can this week. Record the texts you read in your workbook. Remember, there are lots of texts available on YouTube if you don't have a specific type of text at home. Complete the Book Review attached below to recommend your favourite text from this week. You will share it with your peers on Google Classroom. Writing: The crescendo of a persuasive text comes just before the climax. It plays an

Middle

Mathematics

Mathletics - Log on and try to complete 2-3 activities.

Multiplication speed test -Use a timer to record your time solving one column of the 'Mixed multiplication facts' worksheet below. Attempt the other columns throughout the week and try to beat your time!

Activity: Play the 'Position game':

https://htmlgames.mathsbuil der.com.au/?id=1898 Connect the questions on the right to the correct tiles.

Problem Solving: What would be the value of 1 kilogram of gold if 100 grams is valued at \$4999?

Problem solving answers will be posted on Google Classroom each day.

Mathematics

Mathletics - Log on and try to complete 2-3 activities.

Activity: Look at the map of Australia below. Using the directions North. North East. East. South East. South. South West. West and North West.

Describe the location of each Capital city FROM Sydney.

For example, Canberra is South West **from** Sydney.

HINT: Draw a compass in one of the corners on the map to help you.

Problem Solving: In Summer, there were 6526 surf rescues but only 239 in Winter. How many more rescues were there in summer?

Problem solving

Mathematics

Mathletics - Log on and try to complete 2-3 activities.

Activity: Grids help us locate the position of places on maps. They consist of rows and columns that are labelled with numbers or letters.

When we combine a letter and a number, they are called coordinates.

When we record coordinates, make sure vou write the horizontal letter first (the line that travels left and right) and then the vertical number second (the line that travels up and down).

Complete the 'Street Maps' worksheet (2 sheets)

Problem Solving: A packet of drawing pins contains 100 tacks. If our class uses 50 a week, how many packets will we use in a 12-week Term?

Mathematics Mathletics - Log on and try to complete 2-3

activities. **Activity:** Find the blank grid template below. Draw a map of your house from a bird's eye view, including

each room and some of the things in those rooms. If you have a two storey house, just draw the bottom floor.

Write the coordinates of 3 rooms or items in your house. For example, the kitchen is located at (C, 7).

Problem Solving: Alex drew an angle of 90° and then cut it into five equal parts. What size are the angles he created?

Problem solving answers will be posted on Google Classroom each day.

Mathematics Mathletics - Log on and try to complete 2-3 activities.

Activity: When instructing other people on how to travel from one place to another, we use directional language. This includes words like, forwards, backwards, left, right, North, South, etc.

We can also refer to landmarks. Landmarks are places or things that are easily recognisable. For example when providing directions, I may say, "turn right at McDonalds".

Choose **TWO** locations in your home, for example bedroom and backvard shed. Use directional language to describe how vou would travel from the first location to the second. Write down the instructions in your workbooks.

Challenge: If you are using compass directions (North, South, etc), you first need to identify which direction is

		answers will be posted on Google Classroom each day.	Problem solving answers will be posted on Google Classroom each day.		North. Remember the Blue Mountains are to the West. Problem Solving: What is the perimeter of a court 29 metres long and 16 metres wide? Problem solving answers will be posted on Google Classroom each day.
Break	Break	Break	Break	Break	Break
Afternoon	Creative Arts Character Transformations: Who will you be today? Watch the following video: https://publish.viostream.co m/play/w9i3zgnkzq3py Read the instruction guide attached below and complete the 'watch', 'make' and 'explore' activities. Then write a short, silly conversation between the King and the Queen. Optional Directional Drawing - How to Draw a Waterfall Video: https://www.youtube.com/w atch?v=IIOjk00njxM	PDHPE Stay active and have fun. Watch the clip on The importance of physical activity. https://www.youtube.com/watch?v=94Q5hPE9A 10 Keep a record of your physical activity this week. There is an example sheet attached below.	Science & Technology Investigating rockets. Watch the YouTube video and then refer to the attachments below to complete the task. Upload your completed work to Google Classroom. https://www.youtube.com/ watch?v=jl-HeXhsUlg	Geography How do floods impact people and the environment? Visit the Australian Disaster Resilience Knowledge Hub: https://knowledge.aidr.org. au/disasters/ Complete the activities attached below.	Watch this week's episode of 'Behind the News'. Answer the question posted on Google Classroom. PDHPE Stay active and have fun. Try out this 16 minute workout video on YouTube: https://www.youtube.com/watch?v=L A HjHZxfl (If you don't have access to the internet, make up your own 16 minute workout routine).

Try to include some <u>daily</u> physical activity during the week – take the dog for a walk, run around the yard, ride your bike, use a skipping rope, do some yoga or mindfulness etc

Book Reading Bingo

A female lead character.

A book about an animal in it.

A mystery to solve.

A hardback book.

A true story.

A science fiction book.

A book with no pictures inside.

A story set in a fictional world.

A funny

book.

A book over 100 pages long.

An instructional book.

A book about a group of friends. A book that has been made into a film.

A book that includes diary entries.

A character with a superpower.

Historical facts.

A book set in a different country. A story with magic.

A biography. Anh Do

Anh Do was born in Vietnam. He is best known as a beloved Australian author, actor, comedian and artist. Anh headed to Australia with his family on an old wooden fishing boat when he was a toddler in 1980. There were 14 people who lived in his childhood Vietnamese home. Just before Anh was born his father and uncle fought in the Vietnam War alongside soldiers from Australia and the United States, but lost.

Anh's family were scared that they would be persecuted by the victors, so they escaped Vietnam in an overcrowded boat. The voyage to Australia was terrifying and very dangerous. They encountered



brutal pirates and horrific storms, which caused giant waves that crashed on the little boat. Anh's family were finally rescued by the occupants of a German cargo ship. Before eventually reaching Australia, Anh spent several months in a Malaysian Refugee Camp.

When Anh arrived in Australia, he found it hard because he couldn't speak English and

his family had very little money. His lunches were different to everyone else's. As Anh was growing up in Australia he encountered racism, in particular from his Year 9 history teacher, an opposing football team and a security guard at a club where he was booked to do a standup comedy routine.

Anh Do - Set 1 Questions

1.	In what year did Anh Do's family escape Vietnam?
2.	Why did Anh's family decide to leave Vietnam?
3.	Which country was Anh in a refugee camp?
4.	Why did Anh find it hard when he arrived in Australia?
5.	What is Anh most famous for?











Anh Do

Anh Do was born in Vietnam in 1977. Anh is best known today as a beloved Australian author, actor, comedian and artist.

Just before Anh was born, his father and uncle fought alongside Australian and American soldiers in the Vietnam War. When the war was lost, Anh's family were afraid of persecution and decided to flee to Australia for safety.

They escaped Vietnam in an overcrowded boat. The voyage to Australia was terrifying and very dangerous. They encountered brutal pirates and horrific storms which caused giant waves

that crashed on the little boat. Anh's family were finally rescued by the occupants



of a German cargo ship. Before eventually reaching Australia, Anh spent several months in a Malaysian Refugee Camp.

When Anh finally arrived in Australia he found it hard because he struggled to communicate and his lunches were different from everyone else's. His family had very little money and didn't speak any English. As Anh grew up in Australia, he encountered

racism which he recalls came from his Year 9 history teacher, an opposing football team and a security guard at a club where he was booked to do a stand-up comedy routine.

As Anh grew up he had a dream to buy his mother her very own home. He was determined to help lift his family out of poverty. In the year 2000, after working as a stand-up comedian, Anh was finally able to fulfil his dream for his mother. For Christmas, Anh bought her the house she had always wanted.

Anh Do is an inspirational person who values family above all else. He is living proof that you can work hard and follow your dreams.

Anh Do - Set 2 Questions

1.	In what year was Anh Do born?
2.	What terrible things did Anh and his family encounter during their boat journey from Vietnam?
3.	Why did Anh find it hard when he arrived in Australia?
4.	Anh's dream was to buy his mother her very own home. Why do you think this dream was so important to him?
5.	If Anh values family above all else, what other things do you think he might value?





Geoffrey Gurrumul Yunupingu

Who was Gurrumul?

Geoffrey Gurrumul Yunupingu was a talented Indigenous musician who sang in his native language, the Yolngu of the Gumatj clan. Gurrumul was born on 22nd January 1971, in Galiwin'ku (Elcho Island) off the coast of Arnhem Land, north-east Australia. He was born blind. Although Gurrumul performed in front of large crowds, including many famous people, Gurrumul was said to be quite a shy person. Sadly, Gurrumul

Gurrumul played a right-handed guitar with his left hand.

died on 25th July 2017

Gurrumul played the guitar, drums, keyboard and didgeridoo but it was his singing voice that he was known for. His high tenor voice has been described as powerful and emotive (expressing a person's feelings or influencing emotions). Gurrumul sang about identity, spirit, connection with the land and the stories of his people in both English and the native languages: Gálpu, Gumatj or Djambarrpuynu, all Yolnu Matha.

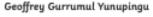
Gurrumul played with famous Indigenous bands Yothu Yindi and Saltwater Band.

Gurrumul performed for royalty and many famous people, including the Queen of England; Crown Prince Frederik and Princess Mary of Denmark, and the US president, Barack Obama. Sir Elton John and Sting are fans.



Did You Know ...?

- · Although Gurrumul was blind he never learned to read Braille (writing that can be read through touch), and did not use a walking cane or a guide dog.
- · Gurrumul started his own foundation, the Gurrumul Yunupingu Foundation, which supports young Indigenous people and creates opportunities for those in remote areas.



Questions

1. Where did Gurrumul come from?

2.	What was Gurrumul's date of birth?
3.	How old was Gurrumul when he died? (You will need to do some mathematics to work out the answer)
4.	What instruments could Gurrumul play?
5.	What are Gurrumul's songs about?
6.	What are the names of the bands Gurrumul played with?
7.	Which famous people did Gurrumul perform for?
8.	How difficult do you think it would be to learn to play instruments with no eyesight? Give reasons to support your answer.







Geoffrey Gurrumul Yunupingu

Who was Gurrumul?

Geoffrey Gurrumul Yunupingu was an accomplished Indigenous musician who sang in his native language, the Yolngu of the Gumatj clan. Gurrumul was born on 22nd January 1971, in Galiwin'ku (Elcho Island) off the coast of Arnhem Land, north-east Australia. He was born blind. Although Gurrumul performed in front of large crowds, including many famous people, Gurrumul had a reputation as quite a reserved person. Sadly,

Gurrumul played a right-handed guitar with his left hand.

Gurrumul died on 25th July 2017.

Gurrumul played the guitar, drums, keyboard and didgeridoo but it was his singing voice that he was known for. His high tenor voice has been described as powerful and emotive. Gurrumul sang about identity, spirit, connection with the land and the stories of his people, in both English and the native languages: Gälpu, Gumatj or Djambarrpuynu, all Yolnu Matha.

Gurrumul played with famous Indigenous bands Yothu Yindi and Saltwater Band.

He also performed for royalty and famous people including the Queen of England; Crown Prince Frederik and Princess Mary of Denmark, and the US president, Barack Obama. Sir Elton John and Sting are amongst his many famous fans.

Did You Know ...?

- Although Gurrumul was blind he never learned to read Braille (writing that can be read through touch), and did not use a walking cane or a guide dog.
- Gurrumul started his own foundation, the Gurrumul Yunupingu Foundation, which supports young Indigenous people and creates opportunities for those in remote areas.

Geoffrey Gurrumul Yunupingu

Questions

1. Where did Gurrumul come from?

!.	How old was Gurrumul when he died? (You will need to do some mathematics to work out the answer)
1.	What instruments could Gurrumul play?
٠.	What are Gurrumul's songs about?
i.	Which famous people did Gurrumul perform for?
j.	What words could you use to describe Gurrumul's voice?
7.	Use a dictionary to find the meaning of the word 'emotive'.
	How difficult do you think it would be to learn to play instruments with no eyesight? Give reasons to support your answer.



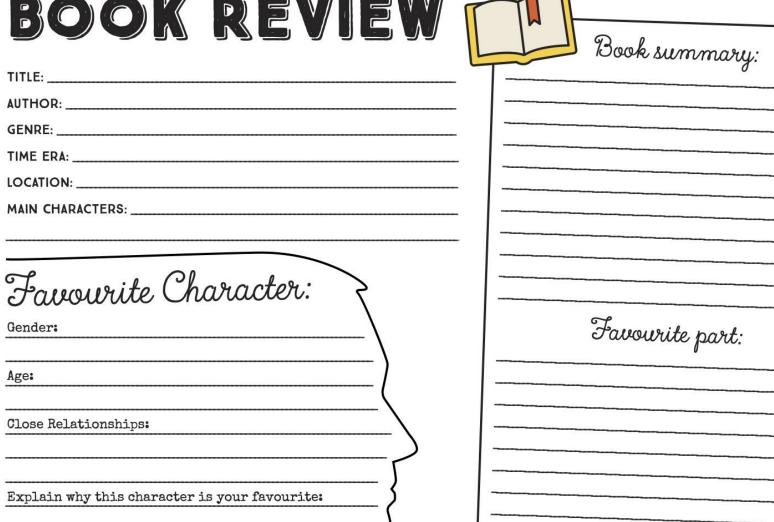






Q	Why do you think Gurrumul sang about his connection to the land and the stories of
	his people?
).	Use a dictionary to find the meaning of the word 'accomplished'. Describe how Gurrumul
	was an accomplished musician. Give reasons to support your answer.

BOOK REVIEW





Unit		(0)		:		
22	ツ	200	S SS Se Ce X(KS) C	Sedi Kiss	mouse juice	tox pencil
List Words	-	Circle the letters in the List Words.	Circle the letters that represent €ssseæx weo	S Se Ce XING C	CM Grapheme Chart letters wo	hart
sold cent once	N	Write any other leases see a xuu of other leases see word e	Write any other letters that can represent ssseexwell on the Grapheme Chart. Write one word example for each.	esent irt.		
Christmas Easter	m	Write one stroke for every sound in each List Word.	for every sound I.			
story sprint centimetre	4	Cross out the wo ★ Think about (Cross out the words with the &sssecex wc sound. Answer the question that is left. ★ Think about ®zzzss and ®ssi	see कला Sound. Ans	wer the question	that is left,
circle glass	5, L	Since Would y measure swee	Since Would you explain use a glass cup or a centimetre ruler to measure sweet sugar to make Christmas fruit pies?	a glass cup or e Christmas fru	a centimetre ru it pies?	uler to
fence	5	Rewrite these Lis	Rewrite these List Words adding s, ss, se, ce, x or c to represent 🕉 ss se ce xworl	ss, se, ce, x or c	to represent 🔊	SS Se Ce X _[63] C
else	0	plo	tory	gla	edson	
esson	v	ent	bae	leon	eplain	
space	Ψ	-	fen	ircle	eerise	
explain	9	Write ordinal numbers, for Sessecexucin the words.	Write ordinal numbers, for example 1st, 2nd, 3rd and so on, to show where you hear	1st, 2nd, 3rd ano	l so on, to show w	here you hear
sour September	Ψ	else	once	Easter	since	
exercise	01	sprint	circle	explain	exercise	
dangerous	0,	punos	season	kindness	Christmas _	-
	_	Unjumble these we Write rhyming we	Unjumble these words that start or end with the letters sk, sm, sn or nd. Write rhyming words for each one.	end with the letter	s sk, sm, sn or n	Ď.
		eilms	smka	knaes	nkis	duson

Join the word beginnings and endings to make List Words. 00

	i i	ř		
mas ory on ous er				

- Write words ending with ness and ous to match the meanings. 0
- For example, sickness means a state of being sick. The suffix ness can mean a state of being.
 - The suffix ous can mean full of. For example, joyous means full of joy.
- To add endings starting with a vowel, we usually remove the e, for example move—movable. However, for words ending in ge and ce, we usually leave the e to keep the sound of £1996 dge. and 🔊 sss co xw.c), for example courage — courageous, replace — replaceable.
 - ♣ To add ness, we usually change the y to i and add ness, for example happy happiness.

full of danger	full of courage	full of poison
state of being kind	state of being happy	state of being lonely

Solve the riddle by writing the letters from the shaded boxes in the boxes with matching numbers. 10 Count the sounds in these words. Write the letter or letters for each sound in a separate box.

sail			12	story		2	11	1
fence		4		punos		2		
glass	ю		∞	sport		6		
plos	9	13		cent	10	7		

0

9

4

3

2

0

_

4

8

00

10

Challenge

that don't make words. Rewrite the sentence regrouping the letters to make proper words. The words in this sentence were joined together and then separated into groups of letters

Theins tructo rexpla inedho wtodot heexer ciseca refull ysoitw ouldn' tbedan gerous.

List Words 1 fancy	Colour the graph in the List Words.	iphemes that reg rds.	Colour the graphemes that represent 🔊 s ss se ce xালা in the List Words.	Xival C	Grapheme Chart	Chart
2	Go to the List identify all the	Go to the List Words for Unit 22. Count the s identify all the graphemes in each List Word	Go to the List Words for Unit 22. Count the sounds and identify all the graphemes in each List Word.	nds and		
ო	Write any oth on the Graphe	er letters that ca me Chart. Write	Write any other letters that can represent &s ss se œ xim c on the Grapheme Chart. Write one word example for each	ssece પ્રાહ્માં દો ile for each.		
4	Colour the graeach row, in the	Colour the grapheme shown at the begir each row, in the words in the row, if it re Ssssecexwc. Complete the sentences.	Colour the grapheme shown at the beginning of each row, in the words in the row, if it represents sersece xes c. Complete the sentences.			
	s sadly The grap	sadly escaped sen The grapheme s can rep	sadly escaped sent present says systematic stories : The grapheme s can represent £ ss se æ xw c but it can also represent	ys systematic	ic stories sign	resign
	SS mass ss is often	mass less kiss boss ss is often straight after ©	ss fuss process		harass dismiss across	ss discuss of a base word.
	Se increas	increase lose compose The grapheme se can represer	increase lose compose purpose tease intense hoarse. The grapheme se can represent €sssecex isc but it can also represent	tease inte exisc but it can		worse collapse
	Ce piece The grap	defence peace cheme ce often rep	piece defence peace palace science introc The grapheme ce often represents Esssece xust at the	science introduce	duce force	entrance se word.
	Xiksi explain The grap example when folk	explain fixture excited The grapheme x(ks) can repres example explain = e k s p when followed by the letter	ted export e present the blend of pll a n , but co representing	except maximum d of two sounds & kcqc can also represent & k g & s ss ece xw c, for ey	explain fixture excited export except maximum explore complex. The grapheme $\mathbf{x}_{\mathbb{L}^2}$ can represent the blend of two sounds $(\mathbf{z},\mathbf{k},\mathbf{c},\mathbf{q},\mathbf{d},\mathbf{x}_{\mathbb{N}},\mathbf{d})$ $(\mathbf{z},\mathbf{s},\mathbf{s},\mathbf{s},\mathbf{e},\mathbf{e},\mathbf{x}_{\mathbb{N}},\mathbf{d})$ for example explain $- \mathbf{e} \mathbf{k} \mathbf{s} \mathbf{p} \mathbf{l} \mathbf{a} \mathbf{n} $, but can also represent $(\mathbf{z},\mathbf{k},\mathbf{c},\mathbf{q},\mathbf{d},\mathbf{x}_{\mathbb{N}},\mathbf{d})$ on its own, particularly when followed by the letter $-\mathbf{r}$ representing $(\mathbf{z},\mathbf{s},\mathbf{s},\mathbf{s},\mathbf{e},\mathbf{c},\mathbf{x}_{\mathbb{N}},\mathbf{d})$, for example $\mathbf{except} - \mathbf{e} \mathbf{k} \mathbf{c} \mathbf{p} \mathbf{l} $.	complex secexist, for its own, partite $t - \mathbf{e} k \mathbf{c} $
	C cease circ The graphem usually at the	circuit success oheme c often repre t the	ss cellar collar presents €s ss se æ x wı c of a word or syllable.	ar escape exucjwhen folk llable.	cease circuit success cellar collar escape cylinder cities. The grapheme c often represents £sssea well when followed by the letters. usually at the of a word or syllable.	cycle cubic
<u>.</u>	Draw pictures	to show the diff	erent meanings o	f these homop	Draw pictures to show the different meanings of these homophones. → Go to Helpful Hint 15	Helpful Hint (
	cellar	seller	cereal	serial	soared	sword
Build words from	puedxe	京 東 東 東 東 東 東 東 市 市 市 市 市 市 市 市 市 市 市 市	ble ()	日 日 日 日 日 日 日 日 日 日 日 日 日 日 日 日 日 日 日	_ se ()) evi
these base words. Write n for noun,	s. defend		_ nt ()	i	_ ce () => _	
or a for adjective beside each word	d. possess		or()		ion ()	ful ful
	0,1000		, ,			

7	Finish the word	s with the graphen	Finish the words with the graphemes ie or ei representing Recedyey. Circle the exception to the message.	ting See e eayey]. Ci	cle the exception	n to the message.	
	n ce	recve	cit	belve	bel_f		
	br flv	decve	ę ld	rec_pt	o ce	famil	
		percve	sge	7		librar	
00	Rewrite these Li	ist Words with the	Rewrite these List Words with the beginning of the word at the end	d at the end.		· · · · · · · · · · · · · · · · · · ·	0 0 0 0 0 0 0 0 0
	nesssad	leas	leasere	tancedis		cyfan	
	benseex	ces	cesssuc	ceedsuc		arcell	
	turemix	fulfo	fulforce	ceivere		realce	
	temsys	XIOL	xiousan	— lenesca —		cabees	
6	Form List Words	s and a word built f	Form List Words and a word built from a List Word, with each set of word parts and write them on the lines.	h each set of word	oarts and write t	hem on the lines.	
	re al ce		in der cyl		a ten cen ry		100
	al se ri	36	sse po ssive		xious an ly		570
9		that formed the c	Write the words that formed the contractions. Change the contractions back to the pairs of words and write them on the lines in the sentences.	the contractions ba	ck to the pairs o	f words and write th	em
	there's=there	e —— he's=he	he'd=he	he'd=he	1	they've=they	
	(There's)		an escapee fro	an escapee from the prison hiding in the cellar.	ng in the cellar		
	(He's)	h peen th	been there all day. (He'd)		be ver	be very hungry by now.	
	The police are	The police are hunting for him. (They've)	(They've)		been searching for hours.	g for hours.	
	(He'd)		_have been releas	have been released in another month if (he'd)		waited	ted.
○ ≥ =	Challenge write List Words that in the Crossword.	Challenge Write List Words that are antonyms for the clues in the Crossword. ➤ Go to Helpful Hint (20).	r the clues nt (20).	1	2	M	
			7	ın		0	
· —	Across	Down 2. hold			1		
4, 9	weak	3. happiness 5. continue			00	0	
ω.	. failure	7. send			2		
12.	. fail	9. equilateral	10	2			
1	() () () () () () () () () ()	11. tight					
3	3			2			Ç:
2	938		133	24			

seal kiss mouse juice fox pencil	grapheme Chart word														Write ordinal numbers, for example 1st, 2nd, 3rd and so on, to show where you hear 🕉 s ss se ce xw ⊂	ion cifizen	responsible and	unnecessary and	conscientious		adble	plogist
kiss mo	PRI C	ds and	e ce x⊯ c e for each.	ow where it . Word with ictionary to	resemble	assistant	tortoise	assistance	explained	stomach	scissors	master	answer	collapsing	and so on, to s	dissension	1		unexpectedly	words below.	serviceable	psychologist
	Colour the graphemes that represent 🔊 s ss se ce মাএ হ in the List Words.	Go to the List Words for Unit 22. Count the sounds and identify all the graphemes in each List Word.	Write any other letters that can represent ₹ ss se ce x ⊌c on the Grapheme Chart. Write one word example for each.	Colour the grapheme shown at the start of each row where it represents as secexal in the words. Add a List Word with the same grapheme to fit on the lines. Use your dictionary to help with the pronunciation of unfamiliar words.	president	scissors	license	acceptance	exception	special	scarce	western	crossword	psalm	ile 1st, 2nd, 3rd	wrestled	licence and	society and	xeun —	Write the List Words that belong to the same word families as the words below.		
S SS Se Ce X(ks) C	nes that repres	Go to the List Words for Unit 22. Count the sidentify all the graphemes in each List Word.	ters that can re hart. Write on	Colour the grapheme shown at the start of each represents (Sessece xolor) in the words. Add a Listhe same grapheme to fit on the lines. Use your help with the pronunciation of unfamiliar words.	statement	dissent	surprise	recent	expected	bicycle	science	nestle	sword	psychologist	vers, for examp	accept		200	_, and	he same word	science	persist
K CA	Colour the graphen in the List Words.	o the List Word ify all the grap	e any other let ie Grapheme C	ur the graphem sents & ss se ame grapheme with the pronu	respective	possess	immense	century	excited	accepted	biscuit	listen	password	capsicum	e ordinal numb	p III	ice and	stand_	persistence	hat belong to t	SCI	De
3)	1 Colo	2 Go to	3 Write	4 Color repre the s help	v	S	Se	9	X	U	S	t	NS	S S	5 Writ	biscuit	service	assist.	bers	t Words t		
22	List Words	biscuit	wrestled	icence answered respectful citizen	scientific decision	mmensely	dissension	especially evidence	syndicate	society responsible	medicinal	unnecessary	unexpectedly	osychology				i i		6 Write the Lis	social	aprinap

responsibility.

citizenship

dissent

48 Sound Waves 6 Student Book

_	Kead	decept (verb) to receive	rds an	d meaning	in the	boxes. Write the bolded wor We taught our dog not to	words to n	nish the sentences. a biscuit	
	өхсө	pt (can	be a l	except (can be a preposition) excluding or not counting	fing	one		our family.	
	desc	descent (noun) going d dissent (usually a verb) to disagree	(noun) goir (usually a v to disagree	descent (noun) going down dissent (usually a verb) to disagree	Every time our members	mountaineer	ring group sout which	sering group reaches the top of about which path to take for the	Every time our mountaineering group reaches the top of a mountain the members about which path to take for the
	licen	nou) eo	n) offic	licence (noun) official permission		Once pilots have received a	received	Q	they are
	licen	se (verb	offe o) to gi	otten as a certiticate o give official permis	otten as a certiticate license (verb) to give official permission		d to t	d to fly without an instructor.	fructor.
00	Colou	r code	one w	ord part fr	Colour code one word part from each column to form List Words. Write the words on the lines	o form List Wor	rds. Write	the words on the li	nes.
	. 5	15	. 2	2		-	ō		
) a	2 6	ā d	y		qe	ō	dence	
	S	spon	=	5		a	mmense		
	9	sbe	0	tions		₹ -	5	sion	
	me	SCI	cia	O		g id	ssen .	tion	
	Con	÷ō	en	<u></u>		5 8			
	psy	eu	CI	99		llys	SIS G	SIOIT atoo	
						E C	d CeD	D COL	
0	Write	List Wo	ords th	nat have th	Write List Words that have the following meanings	lgs.	5 5 5 5 5 5 5 5 5 5 5 5 5 5 5 5 5 5 5		
	a he	a helpful act	_			membe	member of a nation	tion	
	a trick	٧_				hardworking	orking		
	a bus	a business group	group			eldoed	people as a whole	ole	
	study	of the	hum	study of the human mind		endurance	nce		8
U Ž	hall ite the	Challenge Write the missing let	ee of t	rs from eac	Challenge Write the missing letters from each set of letters in alphabetical order on the first line. The num	alphabetical or	der on the	first line. The num on the second line	Challenge Write the missing letters from each set of letters in alphabetical order on the first line. The number (2) or (3) beside a dash means two or three of that letter are needed. Unjumble to form a list Word on the second line.
	9	fah	(2)	(2) k	do	- -	fah	fah_iklm_opar	ruvwx_z
				,	_)	- 1	
م	р	fgh_	_jklmn	nn_pqr	ruvwxz	a b	——(3) fç	(3) fghijk_m_o_c	qrsvwz
a de	_ _ _	_(3) fgh.	J h E	_jklm_o	ppgrstu_wxyz	yz {	-d_(2) fg	(2) fghijkIm_(2) o	p q (2) t - v w x - z
a	p c	fgh		(2) klm (2)	-pgr-(3)tu		(2) d_f	gh_(2)jkIm_(2	_(2) _ (2) pqr _(2) v
)	ISBA	ISBN 978 1 74135 161 3	Sound Waves 6 Student Book 49

Wednesday Writing Activity

Identify which of the following persuasive devices have been used in this writing sample: emotive language, expert appeal, metaphors and similes, humour, contrast, rhetorical questions, repetition, the rule of three.

In the gap between each line, underline and label the technique that has been used. An example has been done for you.

Don't you hate seeing tigers, lions and cheetahs in small, dark, smelly cages? I do. <u>The scratches on the cage</u>, <u>the whimpers</u>, <u>the barks</u>

Rule of three

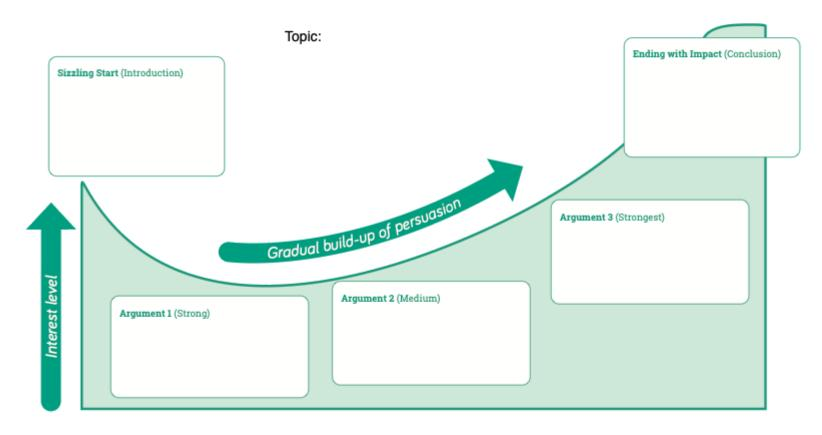
of horror! How would you feel if this was your pet? Can you imagine never allowing your pet to run free? Why are wild animals in zoos

any different? This is a sad issue that needs to be addressed. Together, let's make a difference. Let's save these animals from a

miserable life. Let's ensure that animals in captivity are happy and safe.



Persuasive Writing Graph



Mixed Multiplication Facts - Worksheet

Name:

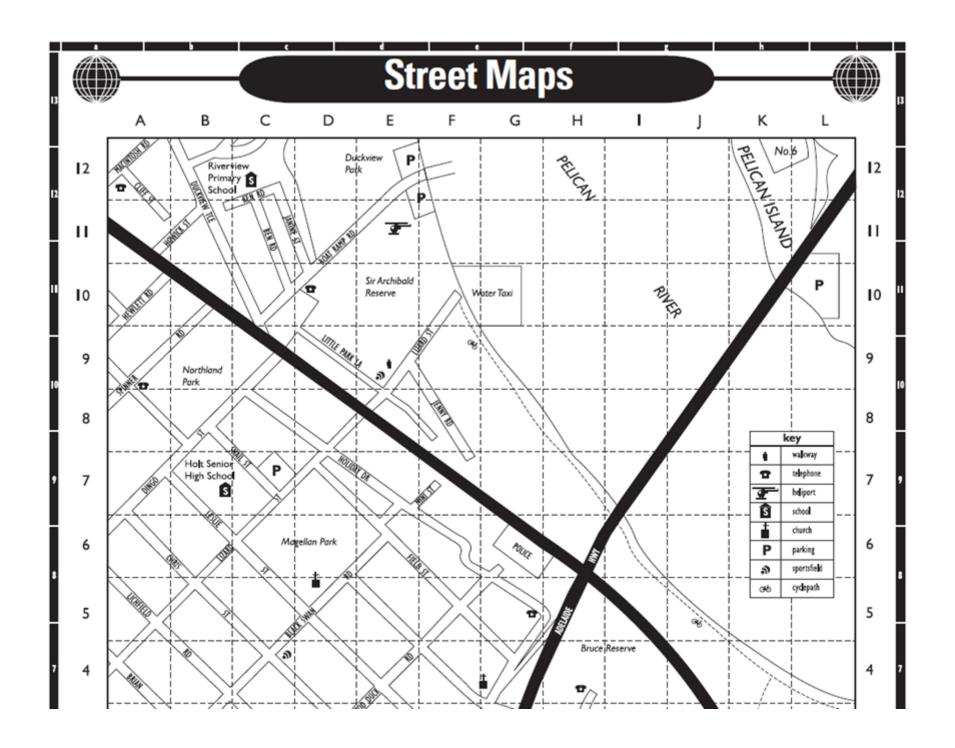
Date:

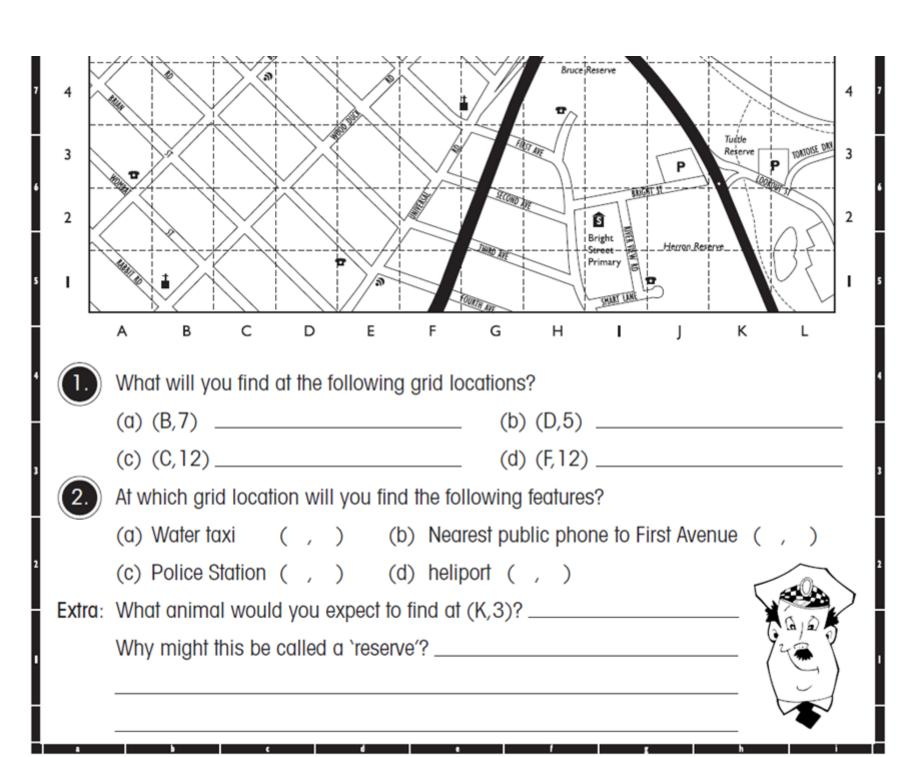
Mixed Multiplication Facts

1) 7 × 12 =	21) 1 × 4 =	41) 7 × 9 =	61) 6 × 5 =
2) 2 × 3 =	22) 4×5=	42) 8 × 2 =	62) 3 × 12 =
3) 9 × 11 =	23) 6 × 9 =	43) 5 × 2 =	63) 10 × 7 =
4) 7 × 4 =	24) 11 × 2 =	44) 3 × 4 =	64) 4 × 6 =
5) 3×5=	25) 3×7=	45) 6 × 12 =	65) 8 × 3 =
6) 1×9=	26) 8 × 8 =	46) 11 × 11 =	= 9 × 9 (99
7) 11 × 7 =	27) 9×5=	47) 12 × 12 =	67) 3×9=
8) 2 × 8 =	28) 3 × 11 =	48) 2 × 10 =	68) 12 × 11 =
9) 8 × 10 =	29) 12 × 10 =	49) 6 × 8 =	= 6 × 2 (69
10) 10 × 5 =	30) 7 × 7 =	50) 7 × 5 =	70) 3 × 10 =
11) 6 × 12 =	31) 5 × 6 =	51) 1 × 10 =	71) 1 × 3 =
12) 3×4=	32) 3 × 8 =	52) 12 × 4 =	72) 9×6=
13) 4×11 =	33) 4×4=	53) 5 × 9 =	73) 3 × 9 =
14) 12 × 8 =	34) 12×5=	54) 3 × 10 =	74) 12 × 6 =
15) 2×6=	35) 3 × 6 =	55) 8 × 7 =	75) 1 × 1 =
16) 7 × 6 =	36) 9 × 12 =	56) 4×3=	76) 8 × 4 =
17) 5 × 11 =	37) 5 × 5 =	57) 5 × 7 =	77) 2 × 6 =
18) 3 × 12 =	38) 9 × 10 =	58) 10 × 12 =	78) 5 × 9 =
19) 10 × 4 =	39) 3×3=	59) 11 × 11 =	79) 2 × 3 =
20) 10 × 11 =	40) 2 × 12 =	60) 7 × 3 =	80) 9 × 1 =

Maths - Map Activity







Character Transformations

Who will you be today?

Materials: Things you can find at home: rugs, blankets,

sheets, lamps etc



Find more resources at artslive.com





Watch

Watch The Listies - Let's Write a Play video on ARTS:LIVE

Make

Set up your Home Stage:

- Tidy up a space in your lounge room or bedroom to create an open area
- Set out a space for your pretend audience. A few cushions on the ground will be enough!
- Think about a backdrop. Could you drape a blanket across a door or hang a sheet from a clothes horse?

Explore

Go back to the video and watch The Listies playing different characters. It starts at 1:59. Try copying the characters that Richard switches between:

- The King: A pizza! My kingdom for a pizza!
- The Queen: Hello? I'd like to order one king-sized pizza please.

Notice how Richard changes his voice to play the different characters. What can you notice about the way he uses his body? Try changing between these two characters.



Character Transformations

Who will you be today?

Materials: Things you can find at home: rugs, blankets, sheets, lamps etc



Find more resources at artslive.com





Write

Write a short, silly conversation between the King and the Queen. Maybe they're arguing about	pineapple on pizza. Maybe the Queen would like fish and chips instead. Write the conversation below	and practice acting it out, changing your voice and body language to suit.
between th	Queen won	ing your vo
onversation	Maybe the	t out, chang
ort, silly co	on pizza.	e acting i
Write a sho	oineapple (and practic

	:	:	:	:	:	:	:
	•		•				
	:	: 8		:	:	:	
	:	:	:	:	:	:	:
	:	\$ V4	:	:	:		•
	•	3	•			2	
	:	:	•	:	:	:	:
	:	9 9	:	:			•
	•		•	•	•	:	
	÷	: :	•			:	
	:	: 8	:	:	:	:	:
	:	•	:	:	:		•
	•	1	•		•		:
		:	:	;	:	:	:
	:	:	:	:	:	:	:
	:	8 8		:	:		
	•	•	•			:	•
	:	:	:	:	:	:	:
	:		:	:	:	:	:
	:	()	:	:	:	•	•
	•	3 9				:	:
	:		:	:	:	:	:
	:	: :	:	:	:	:	:
		•	:	:	:	•	•
	•		•			:	
	:	.	:	:	:	:	:
	:	1	:	:	:	:	:
	:	•		:	:		•
		: :	•			:	
		:	:	:	:	:	•
:	:	:	:	:	:	:	:
	:	•	:	:	:	•	•
	•	:	:				
	:	: :	:	:	:	:	:
	:		:	:	:		•
		•				8	
		:			:	:	:
	:	:	:	:	:	:	:
	:		:	:	:	•	•
	•	: :					
	:	:	:	:	:	:	:
	:	:	:	:	:	:	:
	:	! ! ()	:	:	:		•
	•	:	•	•	•	:	
	8	: 1	:	:		:	:
	:	:	:	:	:	:	:
	:	•	:	:	:	9	•
	•					:	:
:	:	:	:	:	:	:	:
	:	:	:	:	:	:	:
	:		:	:	:		•
	•	3 3				:	:
	:	:			;	:	:
	:	:	:	:	:	:	:
	:	•	:	:	:	:	:
:	:	1	:	:	:		•
	•	• ·	:		:		
	:	:	:	:	:	:	:
	:	:	:	:	:	:	:
	:		:	:	:	:	:
	:	8	:	:	:		•
	•	3	• 1				•
:	:	1 8				:	:
:	:	: 3	:	:	:	:	:
	:	: 7	:	:	:	:	:
	:	6	:	:	:		•
	:	:	:	:	:	:	:
	:	B 8	:		:	:	:
:	:	3	:	:	:		•
		•					
	:	:	:0	:	:	:	:
	:	: 0	:	:	:	:	:
	:		:	:	:	:	:
	•	•					
	:	1 S	:	:	:	:	
:	:	: B	:	:	:	:	:
			:	:	:		•
	•	£ 2	•			:	
	:	: 1		:		:	:
:		:	:	:	:	:	:
	:	:	:	:	:	:	:
	•	£ 2	• 8				•
:	:	:	:	:	:	:	:
	:	:	:	:	:	:	:
	•	£ 8		:			•
		•	*** S			•	•



Physical Activity Recording Sheet

Day / Date / Time	Type of physical activity	Length of physical activity	Intensity of physical activity (light, moderate, vigorous)
Monday 26/7/21 10am	Run	45 minutes	Vigorous
Tuesday 27/7/21 4pm	Vacuum the house	20 minutes	Light
Wednesday 28/8/21 11am	Walked my dog	30 minutes	Moderate

Science and Technology - Investigating Rockets

Tuning in - How rockets work

https://www.youtube.com/watch?v=jl-HeXhsUlg

Answer the follow questions in your homework book:

- O What makes a rocket start moving?
- o What keeps a rocket moving once the rocket engines have finished?
- o Why do some rockets stay in space and some fall back to the Earth?
- o What countries have launched rockets into space?
- o Find some of your favourite images of rockets and from space (e.g. Hubble Space Telescope images)?
- o What are some of NASA's current and future missions?
- o Draw a diagram that shows how a rocket uses force, thrust, weight and drag during launch.
- o Write an explanation of your diagram and the words force, thrust, weight and drag.

Optional: Design and build your own rocket using scrap materials around the house or classroom.

Upload your completed work to Google Classroom. If you have built your own rocket, include pictures of your design.



How do floods impact on people and the environment?

disasters that have affected Australia. https://knowledge.aidr.org.au/disasters/ The Australian Disaster Resilience Knowledge Hub provides information about

(8) Login to the website and scroll down to the Disaster Map. Launch the full map. Set the year range to 2000 - 2017. Turn off all the categories except floods.

The map will now show the major flood disasters in Australia since 2000. Zoom in on an area by clicking on the numbers until you get to a flood symbol. Click on the symbol and it will show you information about the flood.

Choose five flood sites and record the information in the table.

Homes	3600		
Cost	\$2.38 billion		
Fatalities	33		
Date	Dec 2010 Jan 2011		
Place	Queensland		

The information in your table will show the devastating effect floods can have on a community. Summarise the information in your table to explain the impact of floods on the

environment.			
ole and their			
Australian people and their environment.			

HENRY FULTON PUBLIC SCHOOL SUGGESTED ONLINE RESOURCES

English

Soundwaves Spelling - https://online.fireflyeducation.com.au/services/student_login/soundwaves

Behind the News - https://www.abc.net.au/btn/

Kids News - https://www.kidsnews.com.au/

Storyline Online - https://www.storylineonline.net/

Numeracy

Mathletics - https://login.mathletics.com/

Mathantics Video Lessons - https://www.youtube.com/channel/UCBuMwlP7kHkNxdPAqtFSJTw

Cool math games - https://www.coolmathgames.com/

Other KLA's

National Geographic - https://www.natgeokids.com/au/category/discover/

The Body Coach TV (Kids Workouts) - https://www.youtube.com/user/thebodycoach1

Blockly Games Coding - https://blockly.games/

ABC education - https://education.abc.net.au/home#!/home

Google Classroom Codes

6H – m4cmyt6, **56C** – lexmq67 | **5L** – 7pg4b5t | **45J** – k6cd4jx